

PORTFOLIO MANAGERS' VIEWS



4 July 2022

MALAYSIA & REGIONAL

THE WEEK IN REVIEW (27 June-1 July 2022) & OUR MANAGERS' VIEWS

1. Inflation: The government announced the new ceiling price for broiler chicken of RM9.40/kg will take effect from 1 July 2022 until 31 August 2022. We believe this will incentivize breeders that have been reluctant to breed due to high feed cost to reintroduce supply and ease the poultry shortage. We see this as positive for the poultry industry and our poutry-related holdings as both sales volume and average selling price will increase, which translates to higher earnings and margins.

2. Interest rates: In relation to inflation, the subject of rate hikes arose when a local private economist was quoted in a local daily as supportive of a rate hike in the upcoming Monetary Policy Meeting on 6 July. Two reasons were cited: 1) real interest rates have turned negative with the recent high inflation (May's inflation was 2.8% against the current overnight policy rate (OPR) of 2%), and 2) higher OPR is needed to support the Ringgit (MYR). The possibility of higher interest rates is not new as we have guided for additional two rate hikes by the end of 2022. The most recent reading in the Bloomberg Market-Implied Rate Probability supports this view, and we add that 1) higher rates are possible with Malaysia's 2022 GDP growth of 6.2% (one of the highest in Asia), 2) Malaysia's projected budget deficit-to-GDP ratio of 6% for 2022 does not afford the country with much subsidy options to combat inflation, and 3) strengthening (or limiting further downside of) the MYR is a strategy to combat imported inflation. Even if Bank Negara does not raise rates on 6 July, we maintain our view of another two hikes by the end of the year as it is no longer a question of "if".

MALAYSIA & REGIONAL (cont'd)

3. Commodities: Crude palm oil (CPO) prices fell by 24% in June from RM6,670/t to RM5,080/t due to fear of recession and increase in Indonesian exports. Malaysian millers had became reluctant to operate due to margin compression. We expect 2H22 CPO prices to range at RM4,500/t to RM5,000/t as more foreign labors enter Malaysia and Indonesia CPO export volume remains high. Despite the lower CPO price recently, we remain positive on Malaysia upstream planters as current CPO price is still trading above their breakeven points of RM2,500/t to RM3,000/t. Also, CPO price may re-rate as the soybean oil future is (a) USD336.83/t higher than palm oil future, and (b) 193% higher than the 5-year average of USD115.07/t.

4. Telecommunications: Local large Mobile Network Operators (MNOs) namely Celcom, Digi, Maxis and U-mobile have signed a non-binding agreement to acquire an equal 12% stake each worth RM200mil of Digital Nasional Berhad (DNB). DNB is set up by the MoF to accelerate 5G adoption in Malaysia. The acquisition signals that the previous concerns on transparency and pricing have been resolved and that the roll-out of 5G services by 2H2022 can continue as planned. Our funds are positioned to benefit from this development.

5. Valuations: YTD the KLCI has fallen 6.3% as the market grappled with rising interest rates, high inflation, the Russia-Ukraine war, recession fears and recently, foreign fund outflows. However, we view that Malaysia is uniquely positioned to withstand these uncertainties. Firstly, the Malaysian market is a commodity-centric market which benefits from high inflation. Secondly, unlike developed markets, Malaysia is still benefitting from the reopening theme post-COVID which saw many companies' earnings recovering to pre-COVID levels. Finally, the market's Forward PER and PBR valuations are trading at one of the lowest levels in 10 years. Hence, despite these uncertainties we remain buyers and investors in Malaysian stocks and our strategy is to look for bottom-up opportunities by focusing on company-specific catalysts to drive returns on our funds.

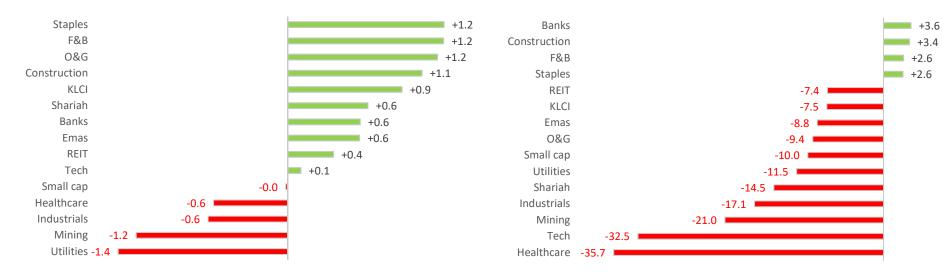
MALAYSIA



Exhibit 3: Sector Performance Indices (1 Week, %)

Exhibit 1: FBM KLCI and FBM Shariah Index

Exhibit 4: Sector Performance Indices (Year-to-Date, %)



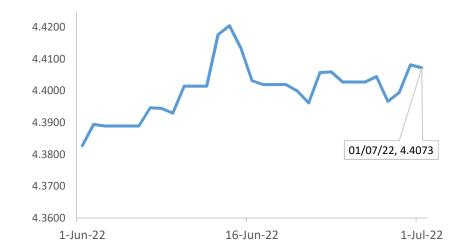


Exhibit 2: USDMYR FX

MALAYSIA

1.8

1.7

1.6

1.5

1.4

1.3

1.2

1-Jul-17

1-Jul-18

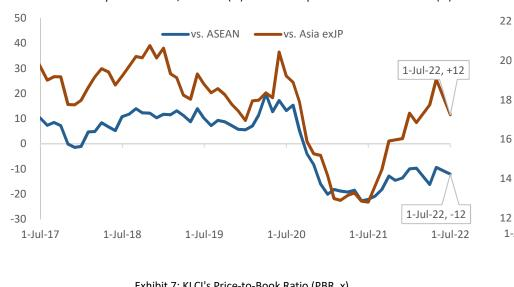
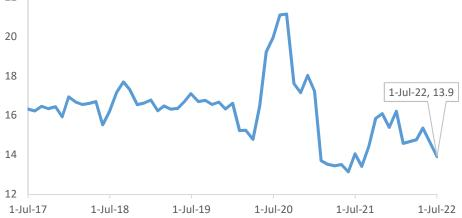


Exhibit 5: Malaysia's Premium/Discount (%) to Asia ex-Japan based on Current PER (%)





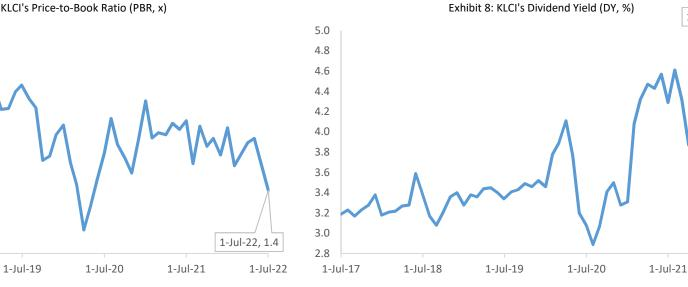


Exhibit 7: KLCI's Price-to-Book Ratio (PBR, x)

1-Jul-22, 4.8

1-Jul-22

REGIONAL



Exhibit 1: MSCI Country Performance Indices (1 Week, %)

Exhibit 3: MSCI Sector Performance Indices (1 Week, %)



Exhibit 2: MSCI Country Performance Indices (Year-to-Date, %)





REGIONAL

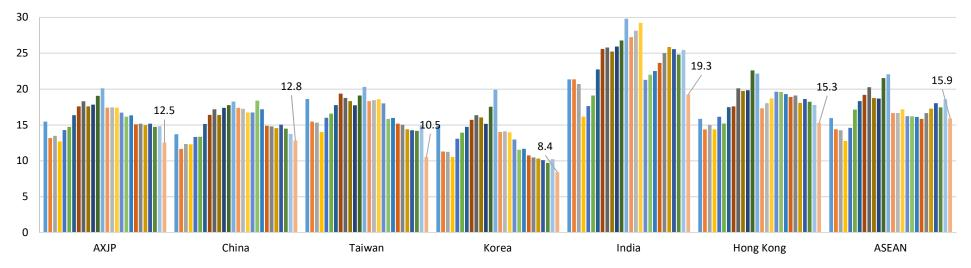
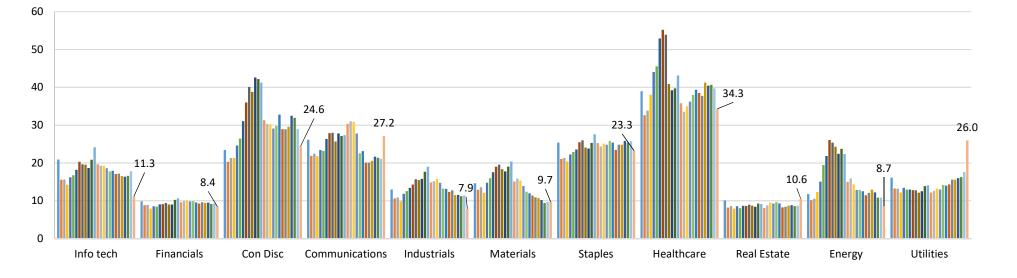


Exhibit 5: Year 2022 Price-Earnings Ratio (Dec 2019-Current)



FOREIGN NET FLOWS

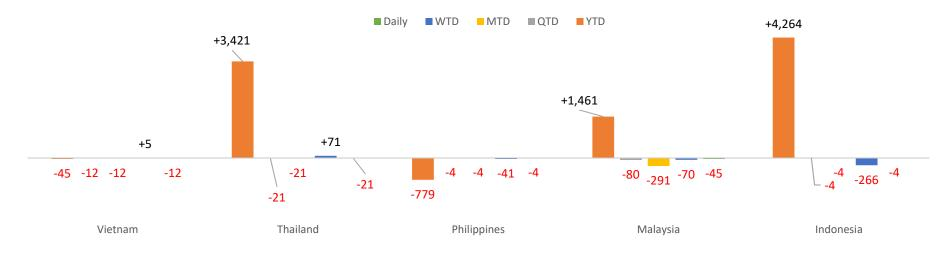
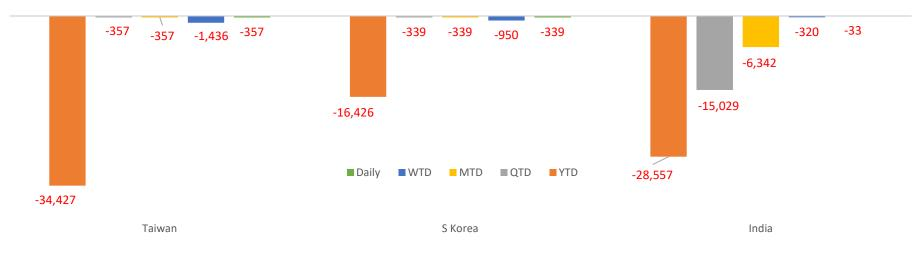


Exhibit 6: Selected ASEAN Equity Markets (Net USD mil)

Exhibit 7: Selected North Asian Equity Markets (Net USD mil)



DISCLAIMER

This document is prepared for general circulation and for information purposes only and under no circumstances should it be considered or intended as an offer to sell or a solicitation of an offer to buy the securities referred to herein. Investors should note that values of such securities, if any, may fluctuate and that each security's price or value may rise or fall. Opinions or recommendations contained herein are in form of technical ratings and fundamental ratings. Fundamental ratings include various financial data from the income statement, balance sheet, and cash flow statement items such as sales, profit, all important ratios, cash flows, working capital, cash conversion cycle and etc. over the past guarters and years. Technical ratings may differ from fundamental ratings as technical valuations apply different methodologies and are purely based on price and volume-related information extracted from the relevant jurisdiction's stock exchange in the equity analysis. Accordingly, investors' returns may be less than the original sum invested. Past performance is not indicative of future performance. This document is not intended to provide personal investment advice and does not take into account the specific investment objectives, the financial situation and the particular needs of persons who may receive or read this document. Investors should therefore seek financial, legal and other advice regarding the appropriateness of investing in any securities or the investment strategies discussed or recommended in this document. The information contained herein has been obtained from sources believed to be reliable but such sources have not been independently verified by Astute Fund Management Berhad ("AFMB") (formerly known as Apex Investment Services Berhad) and consequently no representation is made as to the accuracy or completeness of this document by AFMB and it should not be relied upon as such. Accordingly, AFMB and its officers, directors, associates, connected parties and/or employees (collectively, "Representatives") shall not be liable for any direct, indirect or consequential losses or damages that may arise from the use or reliance of this document. Any information, opinions or recommendations contained herein are subject to change at any time, without prior notice. This document may contain forward-looking statements which are often but not always identified by the use of words such as " anticipate", "believe", "estimate", intend", "plan", " expect", "forecast", "predict" and "project" and statements that an event or result "may", "will", "can", "should", "could " or "might" occur or be achieved and other similar expressions. Such forward-looking statements are based on assumptions made and information currently available to us and are subject to certain risks and uncertainties that could cause the actual results to differ materially from those expressed in any forward-looking statements. Readers are cautioned not to place undue relevance on these forward looking statements. AFMB expressly disclaims any obligation to update or revise any such forward-looking statements to reflect new information, events or circumstances after the date of this publication or to reflect the occurrence of unanticipated events. AFMB and its officers, directors and employees, including persons involved in the preparation or issuance of this document, may, to the extent permitted by law, from time to time participate or invest in financing transactions with the issuer(s) of the securities mentioned in this document, perform services for or solicit business from such issuers, and/or have a position or holding, or other material interest or effect transactions, in such securities or options thereon, or other investments related thereto. In addition, it may make markets in the securities mentioned in the material presented in this document. One or more directors, officers and/or employees of AFMB may be a director of the issuers of the securities mentioned in this document to the extent permitted by law. This document is prepared for the use of AFMB clients, consultants or Representatives and may not be reproduced, altered in any way, transmitted to, copied or distributed to any other party in whole or in part in any form or manner without the prior express written consent of AFMB. AFMB and its Representatives accepts no liability whatsoever for the actions of third parties in this respect. This document is not directed to or intended for distribution to or use by any person or entity who is a citizen or resident of or located in any locality, state, country or other jurisdiction where such distribution, publication, availability or use would be contrary to law or regulation. This document is for distribution only under such circumstances as may be permitted by applicable law. The securities described herein may not be eligible for sale in all jurisdictions or to certain categories of investors. Without prejudice to the foregoing, the reader is to note that additional disclaimers. warnings or qualifications may apply based on geographical location of the person or entity receiving this document.

This document has not been reviewed by the Securities Commission Malaysia ("SC"), Federation of Investment Managers Malaysia ("FIMM") and Employees Provident Fund ("EPF"). The SC, FIMM and EPF are not liable for this document and are not in any way associated with this document. The SC, FIMM and EPF are not responsible for the contents herein and do not make any representation on the accuracy or completeness of this document, either in whole or in part.

Data, charts and news sources are derived from Bloomberg. Portfolio Managers' Views are from Astute Fund Management Berhad.